

BUILDER SERIES DBI652IS



FEATURES

Standard upper and lower rack

Heavy-duty stainless steel construction

Nylon-coated steel racks

TouchProof™ stainless steel

Condensation drying system

15 place-setting capacity

Quiet operation—46 dB(A)

6Spray™ wash system

Hidden controls

LED display

Delayed start

ADA height compliant



PROGRAMS

- Normal Wash
- Eco Wash
- Sanitation Wash
- Time Program
- Plastic Wash
- Hygiene Wash
- Crystal Glass
- Self-Cleaning
- Rinse and Hold

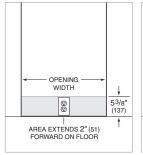


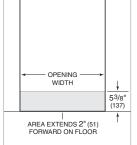
PRODUCT SPECIFICATIONS

| Model | DBI652IS |
|-------------------|---|
| Width | 23 ⁷ /8" |
| Height | 32 ³ /4"** — 34 ³ /4" |
| Depth | 22" |
| Door Clearance | 24 ⁵ /8" |
| Weight | 115 lb |
| Electrical Supply | 115 VAC, 60 Hz |
| Service | 15 amp dedicated circuit |
| Receptacle | 3-prong grounding-type |
| Power Cord | 4' |
| Water Connection | 6' PEX tubing with ³ /8" NPT female connection |
| Drain Connection | 5' corrugated tubing |
| Pressure | 4.2-140 psi |

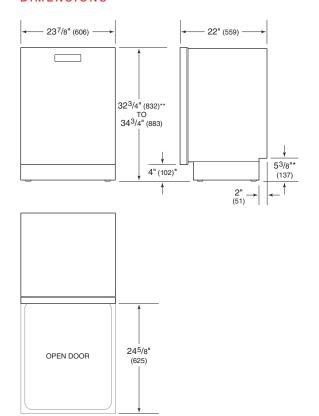
Electrical supply, plumbing supply, and drain should be located in an adjacent cabinet. If not, they must be located within the shaded area shown in the illustrations below.

ELECTRICAL | PLUMBING



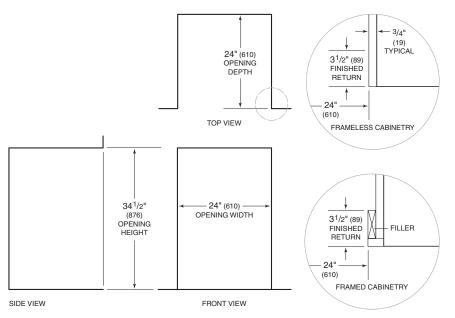


DIMENSIONS



^{*}Dimension will vary with product height.

INSTALLATION



NOTE: $3^{1}/2^{\circ\prime\prime}$ (89) finished returns will be visible and should be finished to match cabinetry.

^{**}Can be reduced to 321/4" (819).